
FORTIS COLLEGE SALT LAKE CITY



Exam Site Information for Candidates
Western Regional Examining Board (WREB)
2021 WREB Hygiene Examination

Fortis College Salt Lake 3949 South 700 East Suite 150 Salt Lake City, UT 84107 (801) 713-0915 Front Desk (801) 713-4200 Clinic

Fortis College - SLC Page 1 of 12

Exam Site Information for Candidates 2021 WREB Dental Hygiene, Local Anesthesia & Restorative Examinations

Table of Contents

1. School Facility and Services

- Clinic Address, Building Access and Hours
- Parking
- Security and Emergency Services
- ATM Machine
- Food Services Onsite

2. Preparing for the Exam

- Patient Screening
- Radiographs
- Administration of Local Anesthetic Practitioner Availability
- Dental Operatory Units
- Equipment, Instruments and Expendable Materials
- Sterilization Services

3. During the Exam

- Infection Control (Surface Asepsis)
- Medical Emergencies and Equipment

4. Travel and Lodging Information

- Airport Information
- Ground Transportation
- Hotel Accommodation

5. Campus Map

6. Clinic Floor Plan

7. Required School-provided Expendable Dental Materials Appendices

Fortis College Page 2 of 12

1. School Facility and Services

Location, Building Access and Hours:





Dental Hygiene Address:

3949 South 700 East, 2nd Floor, Murray, UT 84107

Telephone Number:

801-713-4200

Please contact Clinic Manager, Ricci Sadar <u>rsadar@FortisCollege.edu</u> for questions regarding the school, equipment, etc.

Directions to Clinic: Please enter the clinic from the second floor bridge from the parking structure. There will be directional signs once inside. For handicap access, please call 801-713-4200.



Hours: The building will be open from 6:00am-6:00pm daily for duration of exam.

Parking: Parking for patients and candidates is in the parking garage located east of the building. Park on the 2nd or 3rd level and use the bridge to access the building. Parking pass is not required.

Security and Emergency Services: Security is provided 24 hours a day by our property site management, Wasatch Property Management.

Emergency exits, portable oxygen, fire extinguisher and AED unit are located in the clinic and will be identified and discussed during the clinic tour.

Fortis College Page 3 of 12

References for medical needs are as follows:

Emergency Ambulance, Fire and Police: 911

St. Marks Hospital -- emergency: 801-268-7111
Campus Security: Stephanie Garrett: 801-961-1007

ATM Machine: There is not an ATM machine on campus. One is located across the street at Zions Bank: 3880 S 700 E SLC UT 84107.

Food Services Onsite: There are several restaurants within walking distance of campus. There are also vending machines located on the first floor.

2. Preparing for the <u>Hygiene Exam</u>

Patient Screening:

The dental hygiene clinic will NOT be available for candidates needing to conduct screenings on their exam patients. Fortis College will NOT provide patients for candidates. Candidates must not ask the school for patients or patient records at any time during the WREB exams.

Radiographs:

Traditional film, digital, or phosphor will be available for a fee of \$1 per film and a phosphor panorex is available for \$5.

- Candidates will need to provide their own film holders and mounts.
- Digital radiographs will be available.
- Contact the Fortis clinic manager to schedule a radiology appointment time (801) 713-4200.

Administration of Local Anesthetic:

Practitioner(s) will be available during the exam to administer local anesthesia to Candidate Patients upon request.

- All requests MUST be made with a minimum 1 week advanced notice with the Dean of Dental Hygiene, Jodie Lopez (801)713-0921, <u>JLopez@Fortiscollege.edu</u>, 24hr advanced notice for retakes.
- Fortis will provide this service free of charge.

Dental Operatory Units

A. Each clinic operatory is equipped with a Pelton-Crane unit, with operator and assistant chairs.

- B. Cavitron Ultrasonic Unit
- C. Four-hole Midwest-style handpiece connector for slow speed motor
- **D.** Tri-function air water syringe
- E. HVE and saliva ejector
- **F.** Radiograph view box
- G. X-Ray tube head

Fortis College Page 4 of 12

Equipment, Instruments and Expendable Dental Materials:

Refer to the respective WREB candidate Guide for a list of materials and armamentarium that the Candidate must provide.

A. Handpiece and Prophy Angle Hookups:

Each operatory is equipped with one (1) Dental chair (Pelton & Crane), one (1) delivery unit equipped with an air/water syringe, high volume suction and low volume suction (P & C), one (1) slow speed handpiece hookup pictured below.







NO handpieces will be available for use or rent from Fortis

Fiber optic handpieces are NOT compatible with our dental units, example of correct handpiece style pictured below.

The air pressure to each operatory chair, and all handpieces, is factory set at approximately 35-50 PSI.

Please ensure that any slow-speed handpiece you bring has a working gasket and will operate effectively within these parameters.

B. Sonic/Ultrasonic Devices

* If COVID rates are high ultrasonics will not be allowed

All operatories are equipped with a 30K Cavitron® unit available for use during the exam at no additional fee.

- Ultrasonic inserts and handpieces must be 30K to be compatible with Cavitron® units.
- Candidates are responsible for providing all 30K inserts/tips and handpieces.

C. Air/Water Syringe Tips

Disposable air-water syringe tips will be available with the disposable supplies

D. Blood Pressure Cuffs and Stethoscopes:

- Blood pressure cuffs or stethoscopes are not available for Candidate use.
- Candidates must bring own or share with another candidate.

E. Expendable Materials:

Expendable dental materials supplied by the school are noted in **Appendix A**. Items not listed are the responsibility of Candidate.

Fortis College Page 5 of 12

Sterilization Services:

- Sterilization will close at 5:00pm each weekday and 4:00pm Saturday and Sunday.
- Candidates should arrive with all instruments previously sterilized for exams.
- Sterilization supplies will be available on the supply carts and in the sterilization area.
- If you choose to have your instruments sterilized by the Fortis College clinic upon completion of your exams, give your bagged instruments, with your candidate number to the sterilization attendant. Please allow 24 hours for sterilization process.
- Candidates must clean and bag instruments appropriately with your name and candidate identification to ensure their return to you.
- *Note, we will not ultrasonic or remove your items from their labeled bags prior to sterilization.
- If you choose not to have your instruments sterilized by Fortis College upon completion of your exams, give your contaminated bagged instruments, identified with your candidate number to the sterilization attendant located in the sterilization room. Items will be enclosed in a biohazard bag and placed at the front desk for immediate picked up.
- All instruments can be claimed at the clinic reception desk by candidates only from bins marked "Sterile or Non-Sterile" by 5:00pm each weekday and 4:00pm Saturday and Sunday.
- It is the Candidate's responsibility to notify the sterilization attendant prior to the retake examination to sterilize instruments.
- Fortis College is not responsible for lost, stolen or damaged instruments

Preparing for the Local Anesthesia Exam, if applicable

Equipment, Instruments and Expendable Dental Materials: Refer to the respective WREB Candidate Guide for a list of materials and armamentarium that the Candidate must provide.

- **A. Air/Water Syringe Tips:** Disposable air-water syringe tips will be available with the disposable supplies
- **B.** Expendable Materials: Expendable dental materials supplied by the school are noted in *Appendix B*. If template is not utilized, add the expendable list to your document (items not listed are responsibility of Candidate).
- C. Sterilization Services: If available, specify time sterilization will open/close each day. Candidates retaking onsite will need their instruments sterilized prior to retake clinic entrance.

Fortis College Page 6 of 12

3. During the Clinical Exam

Infection Control (Surface Asepsis):

A. Surface Asepsis

- Each operatory will have Lysol IC or disinfectant wipes available for surface disinfection of the clinic operatory (patient chair, operator and assistant carts/stools, light handles, counter tops, etc.).
- Handles of the unit light, x-ray heads, and air-water syringes may be covered with clear plastic all wrap in operatory.
- Plastic chair barriers and plastic wrap are provided.
- Disposable plastic over gloves are available for candidates (on cart).

B. Personal Protective Equipment

- Candidate must provide own clinic attire, which must meet any standards imposed by WREB. Clinic gowns may not be worn outside the clinic area or from one clinic to another.
- Disposable clinic gowns and masks (N95) will be provided
- Appropriate protective clothing, including lab coats must be worn in occupational exposure situations.
- Nitrile (non-latex) gloves are available in each operatory.
- Candidates are to provide their own OSHA-acceptable protective glasses for themselves and their patients.
- Antibacterial soap is available at all sinks within the clinic.
- Hand sanitizer is available at all sinks within the clinic.

Hazardous Waste Disposal (exam-type specific):

Hygiene:

- Any blood/saliva-soaked waste is considered hazardous and must be disposed
 of in biohazard bags available in the Alabama cart.
- Biohazard bags may be attached to the sides of the suction arm. At the end of each session, bags should be sealed with tape or self-sealing strip and brought to sterilization where they will be placed in biohazard waste containers.

Local Anesthesia:

- Any blood/saliva-soaked waste is considered hazardous and must be disposed
 of in biohazard bags available in the Alabama cart.
- Biohazard bags may be attached to the sides of the suction arm. At the end of each session, bags should be sealed with tape or self-sealing strip and brought to sterilization where they will be placed in biohazard waste containers.

Sharps Disposal:

In each cubicle area, there is a red plastic sharps container. Place all needles, anesthetic cartridges, and other used sharps in these receptacles.

Fortis College Page 7 of 12

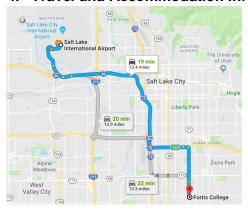
Emergency Medical Equipment:

In order to alert WREB/clinic personnel to a medical emergency occurring with your patient, the following protocol must be followed:

- Remain with your patient. Do NOT leave him/her unattended. You must alert & send a nearby assistant/responsible person to report the problem to the WREB Chief Examiner.
- The WREB Chief Examiner will make a judgment as to whether an emergency requiring outside help exists.
- If needed assistant/responsible person will be sent to the nearest phone to activate the Emergency Medical System (EMS) by dialing 911.
- As appropriate for type of emergency:
 - Place the patient in either a sitting or supine position
 - Assess responsiveness
 - Check breathing
 - Check airway for blockage/aspiration
 - Check pulse
 - Be prepared to perform CPR, as indicated
- An emergency medical kit is located on at the front desk.
- Emergency oxygen units are available and specific locations will be indicated during the clinic tour.
- AED unit is available on the north wall of the front desk.
- In the case of any medical emergency candidate must immediately notify WREB chief examiner.
- Candidate assumes all responsibility for medical emergency management of patient including resuscitative procedure & administration of emergency oxygen until relieved by EMS personnel.
- Eye wash stations are located on the sterilization room faucet, dental materials lab, and the sink across from the panorex machine.
- General first aid items (band aids, aspirin, etc.) are located on the second floor in the LRC.
- Ice packs are available from the front desk. An ice machine is available in the HVAC lab next to the dental hygiene clinic.

Fortis College Page 8 of 12

4. Travel and Accommodation Information



Airport Information:

Salt Lake International Airport serves the SLC area.

Ground Transportation:

For non-peak drive hours, expect a minimum drive time of approximately 20 minutes; peak drive time may be 30 minutes. Transportation methods available at the airport include, but are not limited to:

Shuttle Bus

Express Shuttle: 1-800-397-0773, 801-596-1600, www.expressshuttleutah.com

Valley Shuttle Services: 801-566-8500 www.valleyshuttle.com

Taxi Service Approximate one-way cab fare (without tip) is \$35.00

City Cab Company: 801-363-5550 http://www.citycabut.com

Ute Cab Company: 801-359-7788 http://utecabco.com Yellow Cab: 1-801-521-2100 www.yellowcabutah.com

Car Sharing Services

Lyft https://ride.lyft.com/

Uber https://www.uber.com/us/en/ride/

Rental Car

Alamo 801-575-2211 Avis 801-575-2847

Budget 801-322-5582 Enterprise 801-534-1888

Hertz 801-575-2683 Fox 801-316-2790

Hotel Accommodations:

Home2 Suites by Hilton

4927 S. State Street Murray, Utah 84107 1-801-288-1234

2 Queen Beds or 1 King Bed \$98 (Online featured rate)

Fortis College Page 9 of 12

Hampton Inn

606 West 4500 South Salt Lake City, Utah 84123 1-801-293-1300

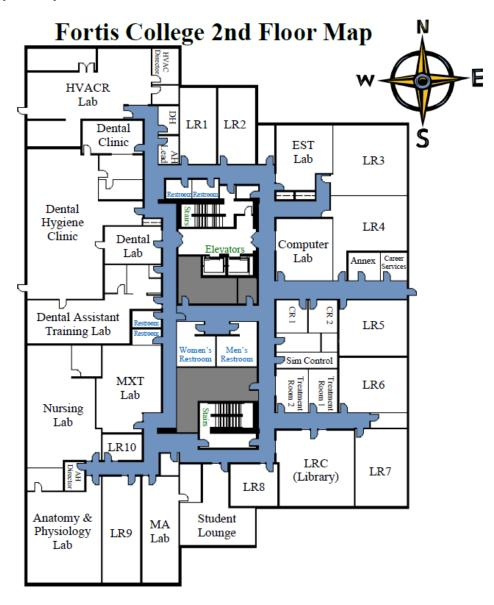
2 Queen Beds or 1 King Bed \$102 (Online featured rate)

Residence Inn

171 East 5300 South Murray, UT 84107 1-801-262-4200 1 Studio, King Bed \$143 (Online featured rate)

NOTE: All rates were quotes online in November 2020 and do not include taxes and are also subject to change without notice.

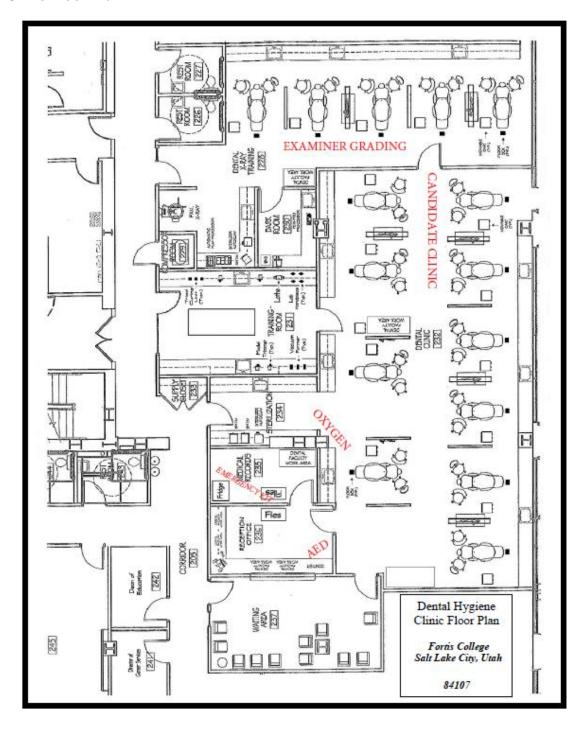
5. Campus Map



Fortis College Page 10 of 12

Directions to Clinic: Enter from east bridge entrance door on the 2nd floor. Follow the blue directional signs.

6. Clinic Floor Plan



Fortis College Page 11 of 12

Required School-provided Expendable Dental Materials Appendices

APPENDIX A – Expendable Dental Hygiene Materials List Provided by Exam Site Host (School)			
To be provided in sufficient quantities for all Dental Hygiene Candidates			
2x2 gauze squares	Cotton-tip applicators	Patient bib clips, disposable	
Air/water syringe tips	Drinking cups	Patient napkins/bibs	
Antimicrobial mouthwash	Face masks	Prophy paste	
Anesthetic(s)	Facial tissue	Sanitizing materials	
Local anesthetic(s) with and without vasoconstrictors	Gloves	Soap	
Topical anesthetic(s)	Gloves, nonlatex (S,M,L,XL)	Standard saliva ejectors	
Autoclave bags, small	Overgloves	Surface disinfectant	
Autoclave bags, medium	Headrest covers	Syringe Needles (long & short)	
Autoclave tape	Instrument trays, disposable	Tray covers	
Barrier covers/tape	Paper towels	Trash bags	

APPENDIX B – Expendable Local Anesthesia Materials List Provided by Exam Site Host (School)			
To be provided in sufficient quantities for all Local Anesthesia Candidates			
2x2 gauze squares	Cotton-tip applicators	Patient bib clips, disposable	
Air/water syringe tips	Drinking cups	Patient napkins/bibs	
Antimicrobial mouthwash	Face masks	Sanitizing materials	
Anesthetic(s)	Facial tissue	Soap	
Local anesthetic(s) with and without vasoconstrictors	Gloves	Standard saliva ejectors	
Topical anesthetic(s)	 Gloves, nonlatex (S, M,L,XL) 	Surface disinfectant	
Autoclave bags, small	Overgloves	Syringe Needles (long & short)	
Autoclave bags, medium	Headrest covers	Tray covers	
Autoclave tape	Instrument trays, disposable	Trash bags	
Barrier covers/tape	Paper towels		

Fortis College Page 12 of 12